

# Smart Own

**Passenger Boats Specialists** 

2

#### Serving Customers All Over the World from **Dubai**

With the presence of our passenger boats on every continent and in more than 70 countries, we can rightfully call ourselves the market leader in the supply of passenger boats and utility crafts. Smart Own has been supplying water transport operators and corporates with world class passenger boats for more than a decade. We are a trusted partner in the boating industry and are renowned for our professionalism, integrity and an impeccable level of customer service that is very rare in the industry.

Our clients are recurring customers with whom we have built a strong bond and a long-term professional relation. Our boats are built to world class standards in the UAE, are safe, highly reliable, functional, versatile and competitively priced.

# Passenger Boats

Sea Lounge



# **A floating luxury** meeting point on water

21 PERSONS (INCLUDING PILOT SEAT)34 KNOTS MAXIMUM SPEED





A floating piece of art, the **Sea Lounge 40** is an upscale meeting point for the **distinguished few**. With a capacity of a mega yacht, it is the perfect boat for a water restaurant or a dinner boat for corporate events or private ownership.

5

# Specifications

LENGTH:	40' (12.2 m)
BEAM:	12' 06" (3.8 m)
DRAFT:	1' 10" (55.9 cm)
FUEL CAPACITY:	300 US Gal. aluminum fuel tank
WATER CAPACITY:	50 US Gal. aluminum water tank
STANDARD ENGINES:	Yamaha Outboard 3x300 HP
MAX SPEED:	34 knots
SAFETY REGULATIONS:	US Coast Guard Standards "MIC-XVA"
SEATING CAPACITY:	21 persons (including pilot seat)

Sea Lounge 40

# Construction

The hull and deck are made out of a single piece GRP mould, built from combination of chopped strand mat, bi-directional knit fabric and balsa core hand-laminated under controlled temperatures with Isophthalic polyester resin.



- <sup>3</sup> The hull and deck exterior have got mirror glaze gel-coat finish.
- The hull is stiffened with GRP moulded frames filled with polyurethane and bonded to hull bottom.
- 5 On the deck balsa is replaced with plywood to support deck fittings.
- $\frac{1}{2}$  All materials used in the construction are approved marine quality.



Basic hull colour: white

## Standard Features

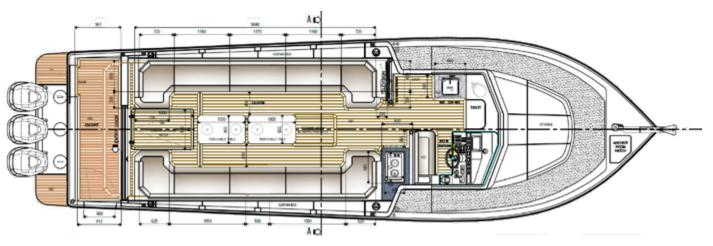
- FRP complete closed cabin with windows and doors
- Luxury wooden finish lounge with quality teak flooring
- High quality UV treated leather lounge sofas with designer cushions
- Rexin ceiling with LED spot lights
- Courtesy floor lights
- Marine Generator 11 Kw (Kohler)



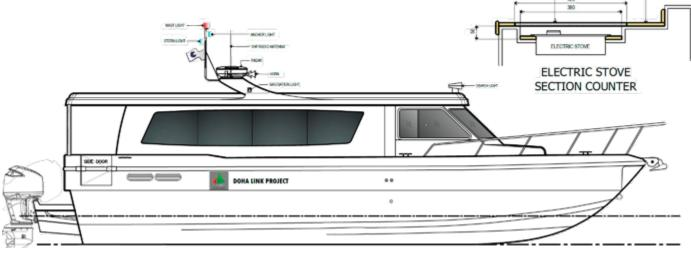
- Marine Air Conditioning System (48.000 BTU)
- Navigation Package (GPS, radar, VHF, chart plotter, depth sounder)
- Compass 135
- Windscreen Wiper double arm
- Marine Horn Twin
- RC Search Light
- Anchor 10 Kg With 6m Chain & 50m Rope
- Fusion Stereo with amplifier and 6 speakers. USB and iPhone docks.
- 32" LCD Screen
- Build in Refrigerator
- Build in hot plate
- Build in Stainless Steel Sink
- Window blinds
- Diving Doors on all sides at transom
- Stainless Steel Windlass Winch With RC Pad
- Anchor Platform with Bow Roller
- Bow Sheet in Stainless Steel
- Bow Roller in Stainless Steel
- Battery Charger
- Shore Power Socket
- Ample luggage compartments under deck
- Large independent water tight storage compartment at bow.
- Two removable tables with wooden top and stainless steel poles.
- Toilet cabinet electric



## **General Arrangements**



GENERAL ARRANGEMENT PLAN



PROFILE (STBD)

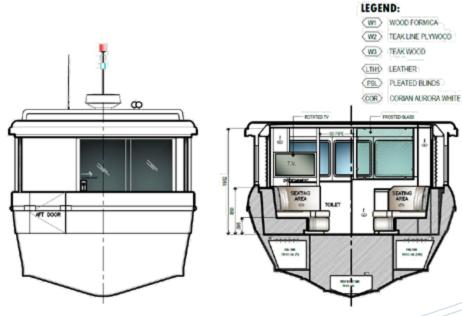


MIDSHIP SECTION (PS)

12.20

Sec. Se

NOP OR THE LEVEL



0

106

SECTION @ A-A

#### **OPTIONS & MODIFICATIONS:**

- OPTIONS & MODIFICATIONS:
  CLOSE CARIN VERSION
  PEDE WINDOW (PS & STED)
  OPTIONS & MODIFICATIONS:
  VOOD FORMICA FINISH FOR ALL INTERIOR WALL PANEL
  AFT CARIN SUDING DOOR (ONTX 40 LY)
  GC AS REFRIGERATOR BELOW THE SINK
  SCATS MODIFICATION AS PER THE DRAWING
  SCATS MODIFICATION AS PER THE DRAWING
  CLOSE AND AS PERTY & SUB-DIVIDED AS PER THE DRAWING
  AC AR SUPPLY & WOODEN RETURN (RSDE THE CARIN)
  CLORENTHE SAL DON (PS & STED) 2024000 ETU
  CLORENTHE SAL DON (PS & STED) 202400 ETU
  CLORENTHE SAL DON (PS & STED) 20240 ETU
  CLARADAVE SAL DON (PS & STED) 202

AFT VIEW




# Sea Lounge 40



11

#### Build the Sea Lounge 40 your way!

This boat can be customized to your taste. Chose the furniture, wood and equipment that inspires you. Change the seating layout to accommodate your needs. This boat can be equipped with many outboard and inboard engines.





#### Smart Own PASSENGER BOATS SPECIALIST

#### Let's Get in Touch!

#### **Smart Own FZE**

POBOX 38035, Dubai, UAE Tel: +971 4 4438970 Fax: +971 4 4438692 Email: info@smartown.ae https://www.smartown.ae